#GRCPresents

THE WEETING LIBRARIAN

A PRESENTATION ON EVERYTHING YOU NEED TO KNOW ABOUT TWITTER!













The Agenda

- What are we learning today? —————

HOW to use it

NETWORKING on it

LIS Community on Twitter?!

What's Twitter?

A Brief History Lesson





The 3 men wanted to create a way to send text on their cellphones and a way to reinvent a dying company: twtter



Use twttr to stay in touch with your friends all the time. If you have a cell and can bot, you'll never be bored again...E V E R!





follow along with what your friends are doing throughout the day



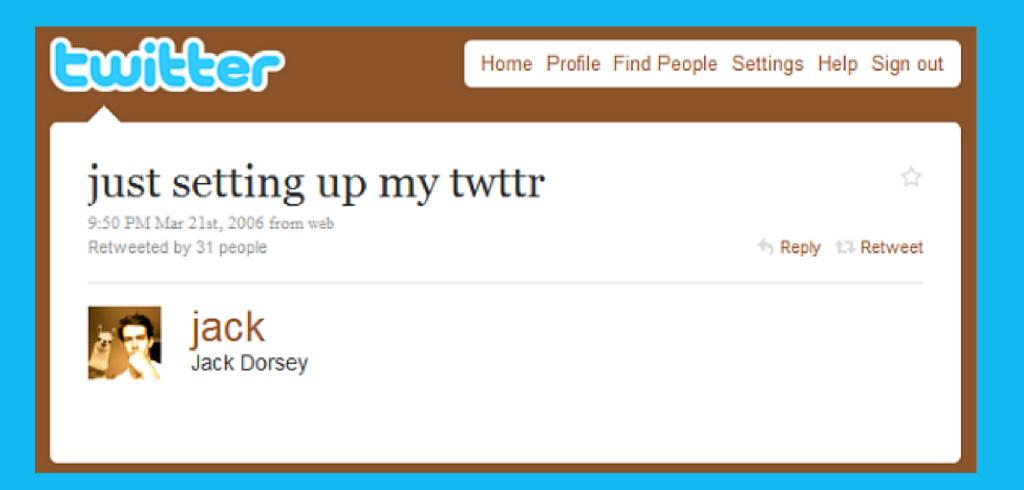




send updates from your cell or from the web about whats in yr head

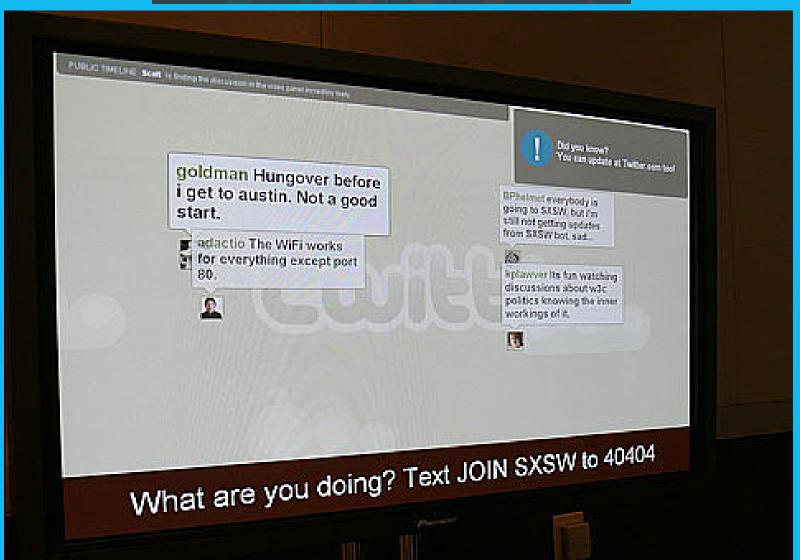
Olgi III.
Mobile number (or email)
Password (or PIN)
_
Remember me
Sign in
Sigil III
New? Sign up!
twttr works best when updated from your
mobile phone. To verify you are you, we'll
need your number.
Mobile number
Get started

| Cian in

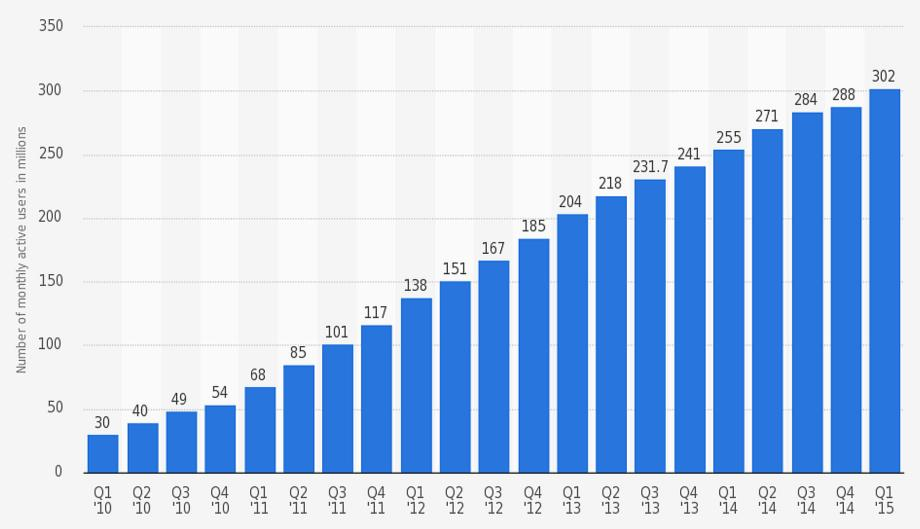


- (5) The first tweet, sent out March 21st, 2006.
- Was released to the public on July 15th.





Number of monthly active Twitter users worldwide from 1st quarter 2010 to 1st quarter 2015 (in millions)



Source::

Twitter © Statista 2015 Additional Information:

Worldwide; 1st quarter 2010 to 1st quarter 2015



A Guide to Twitter

Pick a username and stick with it. Make it something memorable, this is how people will know you!

Examples of Good Usernames:

@kwokaty

@botanising

@SarahDashow

@projectread _

Examples of Bad Usernames:

@SmokeWeed420

@JustinBieber4Eva

@HotLibrarian87

@Ryan5433678

Getting Started

Edit your biography, profile picture and header.

Remember that your biography is how you're going to sell yourself to people before they start following you. Try including information about your profession and some of your interests.

Pick a professional profile picture: this can simply be a picture of yourself, your cat a book face, artwork, and even a cartoon version of yourself.











Find a header photo that isn't going to be over pixelated. Try to get a photo that is good quality, OR make one yourself using websites such as www.canva.com.

Remember, show off your personality but keep it professional.











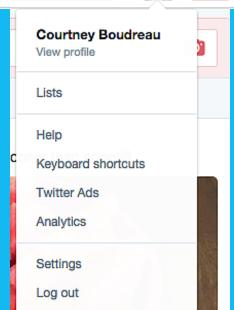






The toolbar is permanently affixed to the top of the screen. This is where you'll be able to access your:

- ➤ Home page (Tweets from everyone you follow)
- Notifications (Follows, Favourites, Retweets, @replies)
- ➤ Messages (Personal Messages from Followers)
 - Search Bar
 - Personal Home Page (Only your Tweets)
 - Lists, Settings, and Analytics
 - The "Tweet" button



The Tweets!

There are two important parts of tweeting:



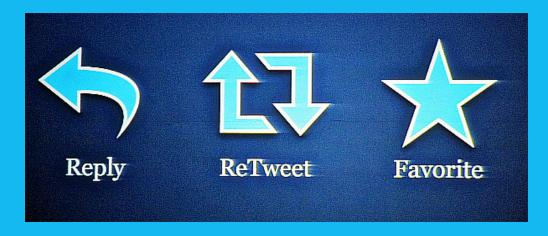




Extra Stuff

Other Useful things to know about:

Following
Favouriting
Retweeting
Muting
Blocking
Reporting
Lists



Networking on Twitter

7 Steps for Success

Connect with people you want to know

Thank people for following you back

Find a way to establish these relationships and go beyond Twitter

Retweet others

Give others shoutouts

Write engaging tweets in areas that interest you

Create opportunities to network further

LIS Community on Twitter

What Are They Doing?

Go to

https://storify.com/courtums/listweets to see examples of what the LIS community is doing on Twitter!